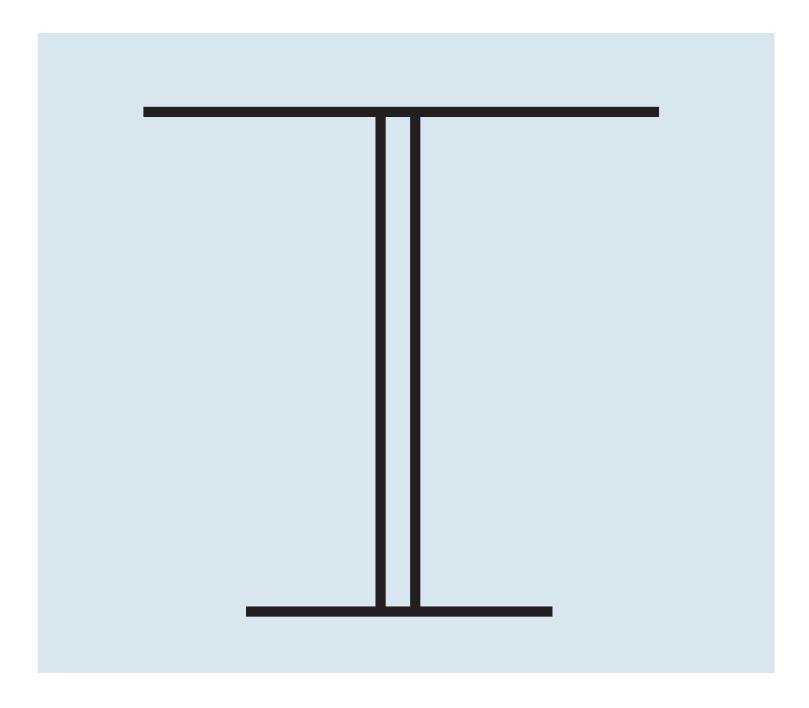
# Skiff Small Cafe Table

DESIGNED IN 2012

ASSEMBLY NOTES | REV 00



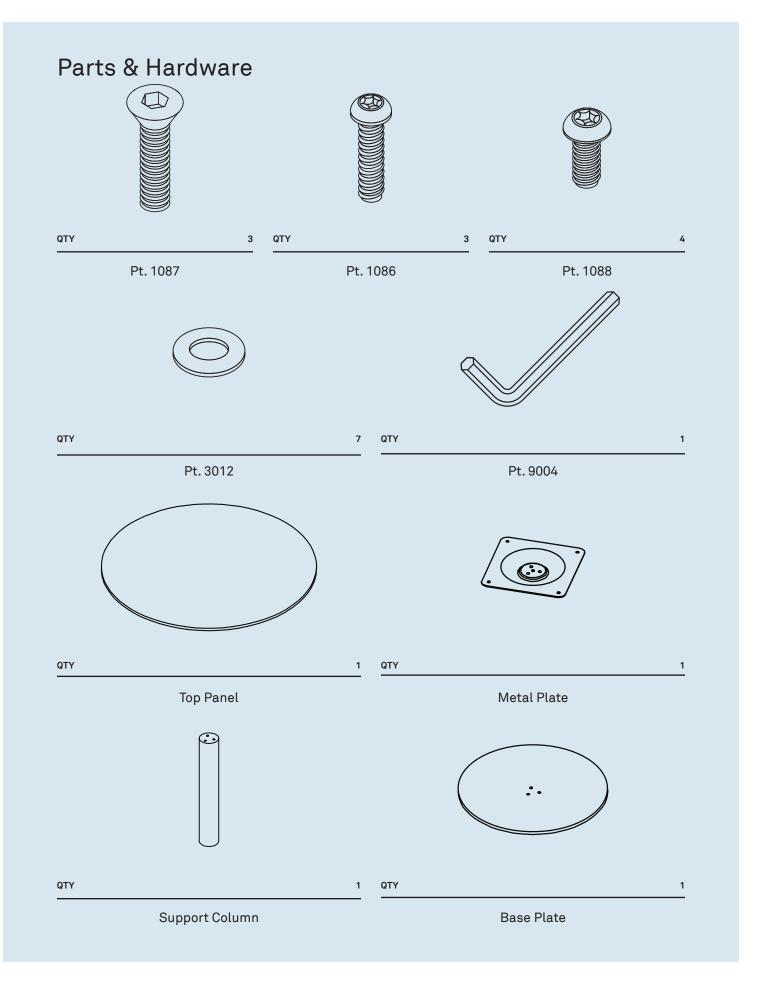


WHITE HEAT.

Crisp minimal white powder-coated aluminum and solid laminate top. Clean lines designed to weather the elements.

NEED A HAND?

Contact us at **service@bludot.com** or **844.425.8368** for assistance.

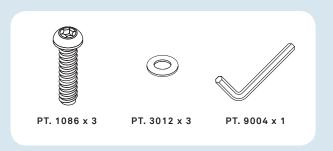


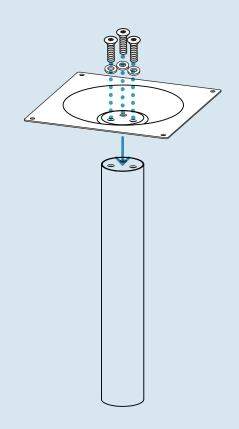
1 | 844.425.8368 SKIFF SMALL CAFE TABLE

# Step 01

ATTACH METAL PLATE.

Attach metal plate to support column as shown using the provided hardware.

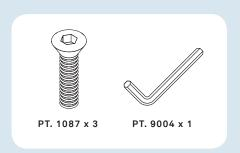


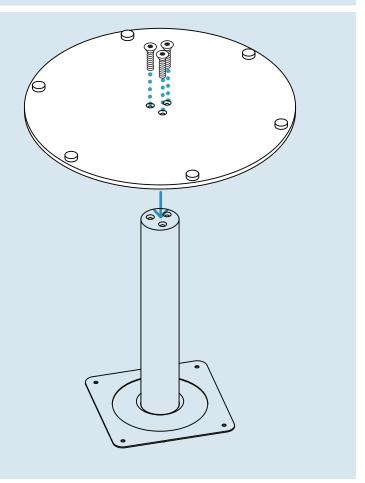


## Step 02

ATTACH BASE PLATE.

Attach base plate to support column as shown using the provided hardware.





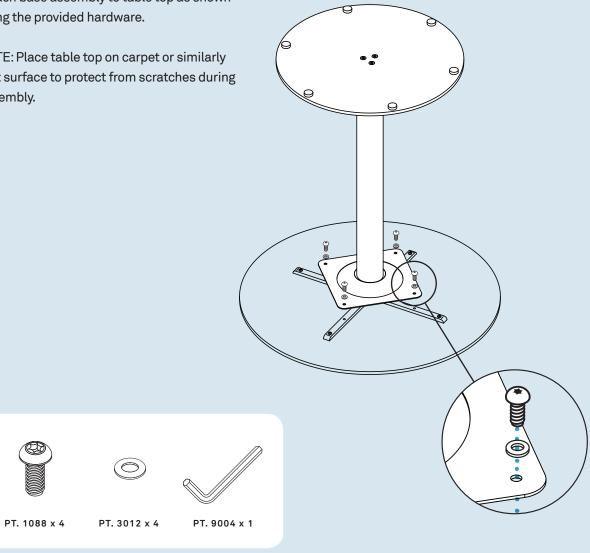
ASSEMBLY NOTES SERVICE@BLUDOT.COM | 2

## Step 03

ATTACH TOP PANEL.

Attach base assembly to table top as shown using the provided hardware.

NOTE: Place table top on carpet or similarly soft surface to protect from scratches during assembly.



### Additional Information

#### CLEAN

Clean with a slightly damp, soft cloth. To remove dirt and fingerprints use warm water and a mild detergent, such as dish soap. Wipe dry with a soft cloth.

#### PROTECT

Cover or store inside during the winter months.

