


DESIGNED IN 2014

ASSEMBLY NOTES | REV 00



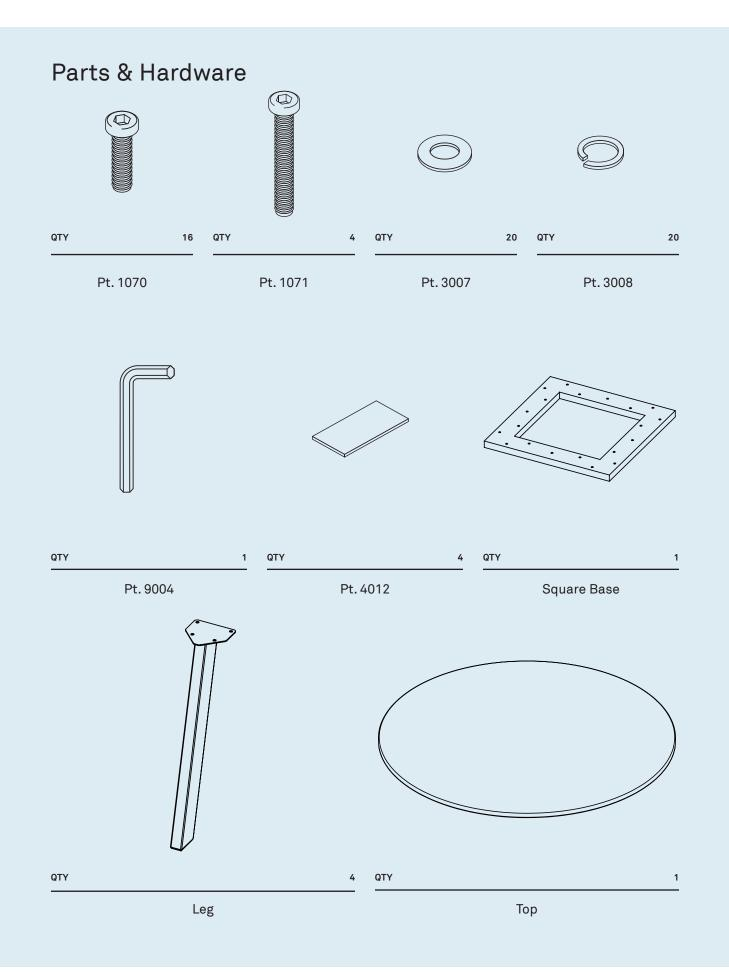


GET STONED.

Four powder-coated steel legs provide a sculptural and sturdy base for a honed carrara marble top. An easy companion to any chair, the design holds its own in the dining room, office or entryway.

NEED A HAND?

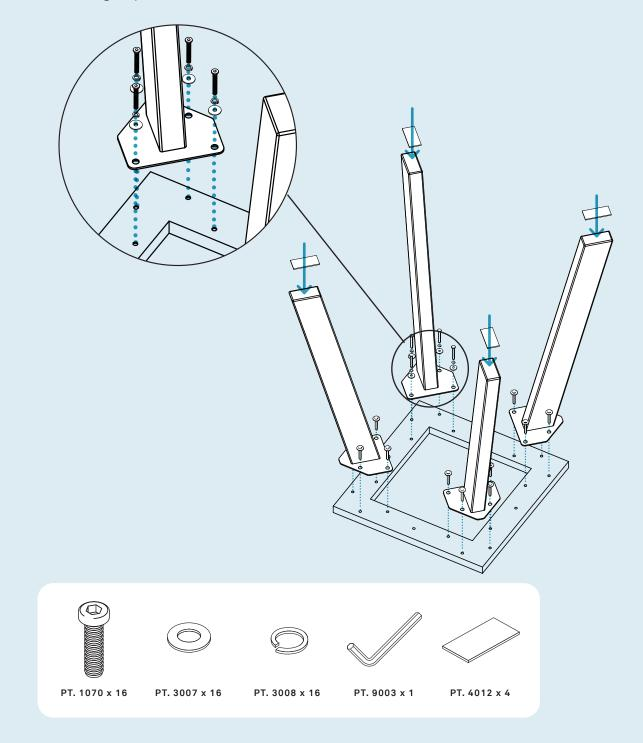
Contact us at **service@bludot.com** or **844.425.8368** for assistance.



# Step 01

ASSEMBLING THE BASE.

This product is heavy, grab a buddy or two when assembling or moving. Place the square base on a soft surface. Attach the legs as shown using the provided hardware.

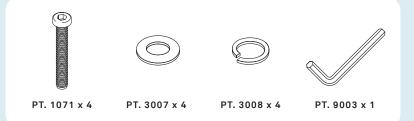


## Step 02

ATTACHING THE TOP

Top is heavy! Please have have two or more people perform this step.

Carefully align one hole and hand tighten that bolt. Pivot the top to align the remaining holes. Hand tighten all bolts before using the included wrench to fully tighten.



### Additional Information

#### CLEAN

Clean with a slightly damp, soft cloth using a mild detergent, such as dish soap, and warm water. Wipe completely dry with a soft cloth.

#### MARBLE

Natural stone top will have variances in appearance and each piece is unique. To help avoid stains we recommend sealing the honed marble, this should be done every year or two to keep the surface protected. Please contact you local hardware store for professional guidance.

